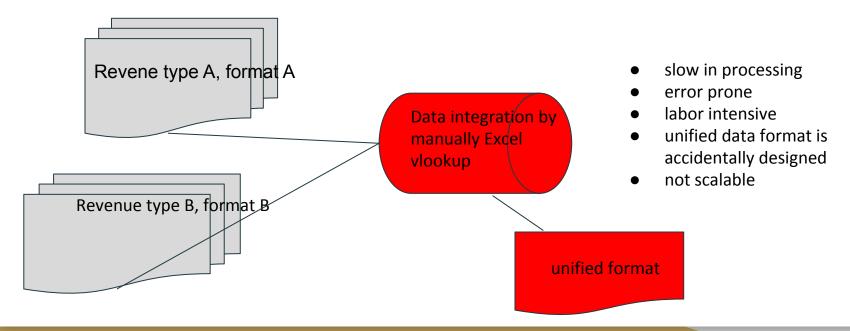




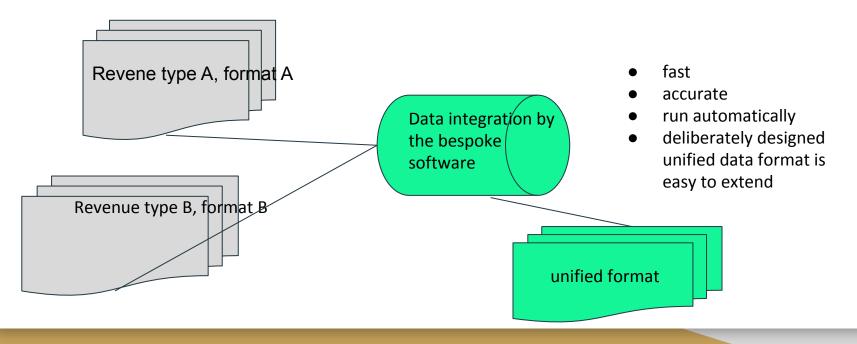
REPLWARE Case Studies



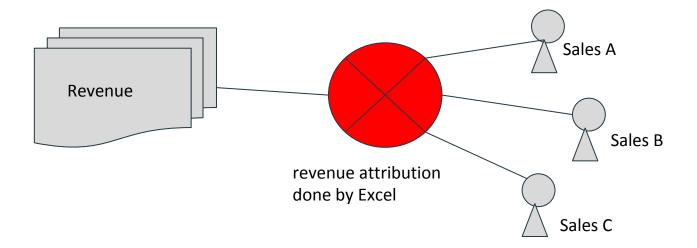
Challenge: Your department has several systems and several data formats



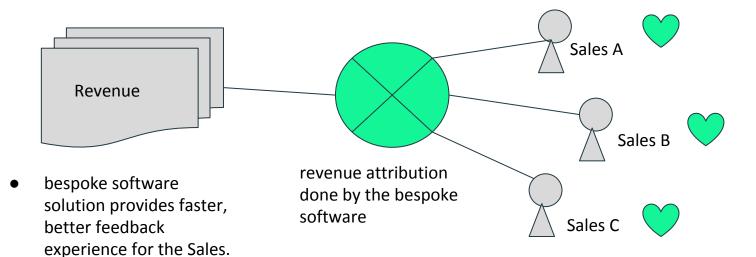
Solution: Data integration by the bespoke software



Challenge: Your revenue attribution is done manually




Solution: Your revenue attribution is done by the bespoke software



Challenge: Your Sales team need to keep different versions of the report.

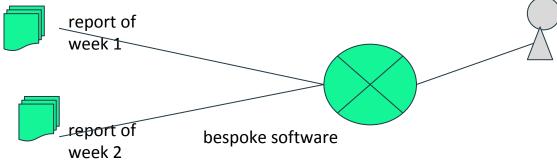


The sales has to keep every version of the report.



Solution: Different versions of the report provisioned by the bespoke software.

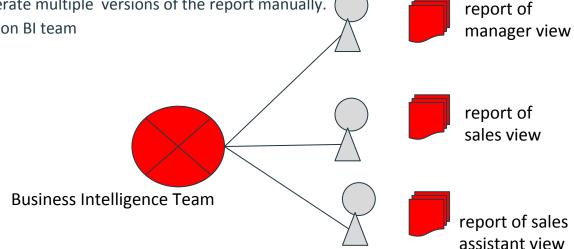
- The sales can retrieve different versions of the report directly from the bespoke software system anytime.
- The sales does not need to keep the reports anymore.



Challenge: Your BI team needs to manage different authorizations of the report.

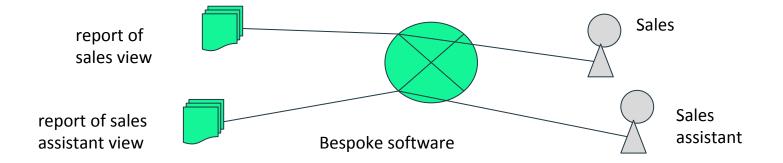


Maintenance overhead on BI team



Solution: Data authorization is done by the bespoke software

• Bespoke software provides different report for different users based on their authorizations. .



Challenge: javascript modification error

- Your customers need to embed certain javascript tags in their websites.
- However, customers need to have basic javascript expertise to embed the tags.
- Your team ends up writing javascript syntax for external customer when they should self-served.

Solution: form-based generator

- Demo <u>https://cvtag.replware.dev/</u>
- Give your customers a form-based generator to generate their customized javascript tags.

Challenge: Your team spends a lot of time to help your customers debug

- Sometimes, your customers' websites have bugs.
- Your team opens the Chrome debugger to help them debug.



11 應用程式 📙 Clojure 📙 English 📙 LINE 📙 ideas構選 📙 cli/clis-hands 🔒 freelance

replware.dev

Solution: The bespoke Chrome extension guides your customers to debug.

- You provides the bespoke Chrome extension.
- Now, your customers can help themselves to find out why the js tags does not work because the Chrome extension will guide them to debug.

The value my clients got

- A reduction of manpower in processing BI report: from 4 people to 1 person.
- A reduction of overall BI report processing time: from 3 days to 1 day.
- A 80% reduction of the time to draw the graph from the BI report data.
- Elimination of the manual work to keep multiple versions of the BI report.
- Improved information security.
- Improved service quality on helping customers to embed javascript tags.